

SWD-10S

COMMERCIAL EMBROIDERY MACHINE
WITH INTUITIVE 10.1" HIGH-DEFINITION TRUE-COLOR TOUCH SCREEN



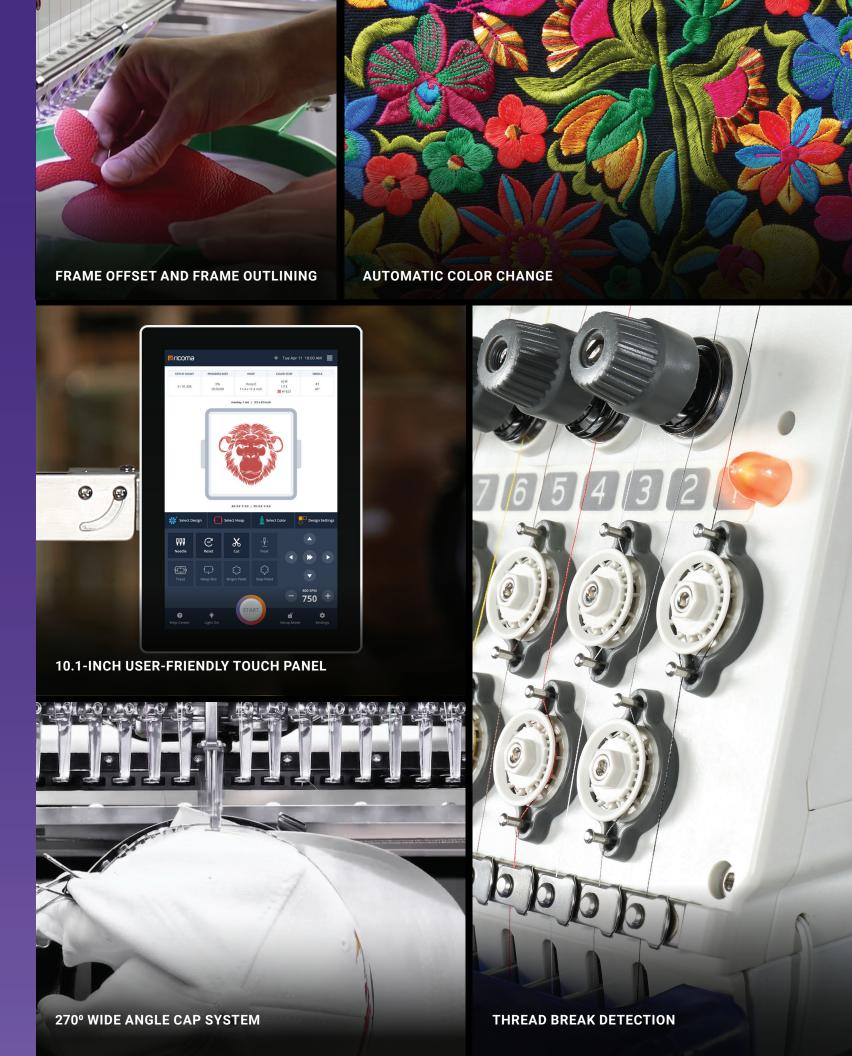
MAIN FEATURES

The SWD-10S has a wide range of capabilities and functions that make it perfect for any business, big or small.

- •Suitable for embroidery on flats, caps, finished garments and more!
- Perfect for small and established businesses alike
- •High-Definition True-Color 10.1-inch LCD Touch Screen
- •Maximum embroidery area: 800 x 500 mm (31.5 x 19.7 in)
- •Largest embroidery area in the industry!
- •Maximum speed: 1000 spm
- Large memory capacity: 100 million stitches or 1000 designs
- Machine reads multiple design formats such as DST, DSB, TBF and more
- •Wide angle cap system: 270°
- •Smaller sewing arm greatly improves the performance of cap embroidery and embroidery on small items
- Heavy-duty steel stand with wheels for both stability and mobility
- Multiple hoop sizes for a variety of Chinese, Spanish embroidery needs
 Servo motor 150V
- Automatic color change
- Automatic thread trimmer

- Reinforced upper thread clamp to ensure stable trimming
- Thread break detection
- Networkable and Wi-Fi capable
- •Design transfer via Wi-Fi from Chroma software to 10S panel
- Easily add appliqué, sequin, boring or cording
- •Frame offset and frame outlining are available for easy appliqué embroidery
- Automatic memory retention
- •One-step tracing button on home screen
- Adjustable control panel positioning for better visibility and comfort
- •Built-in button from 172° to 196° under manual color change mode, a great help for machine maintenance
- •Recessed USB port to protect USB flash drive
- •Multiple languages: English, Chinese, Spanish
- •Servo motor 150W lowest power consumption in the industry!

- Built-in universal power supply, 110V/60Hz and 220V/50Hz selfadaptable worldwide
- •External 100° button and trimming button
- •DC36V micro-step motor for X & Y axis driving ensures low noise and less vibration
- Compatible with optional laser tracing device
- •Front LED lamp provides better visibility and protection for eyes against strong light during threading
- •Optional stepper motor closedloop configuration allows the embroidery to appear more threedimensional
- Environmentally friendly packaging
- Perfect for mass production of patches



SINGLE-HEAD SOLUTIONS

TECHNICAL SPECIFICATIONS

Machine Name	SWD-10S
Model	SWD-1501-10S
Panel	High-Definition True-Color 10.1" LCD Touch Screen
Heads	1
Needles	15
Machine Size With Stand (L*W*H)	1040 x 950 x 1710 mm (40.9 x 37.4 x 67.3 in)
Net Weight	165 kgs (363.8 lbs)
Gross Weight	260 kgs (573.2 lbs)
Embroidery Area	800 x 500 mm (31.5 x 19.7 in)
Cap Embroidery Area	270°
Maximum Speed	1000 spm
Voltage	90-240 v
Power Consumption	0.2 kw
Memory Capacity	100 million stitches or 1000 designs

INTELLIGENT TECHNOLOGY

HIGH-TECH FEATURES TO EXPAND YOUR CAPABILITIES!



THINK BIG, STITCH BIGGER

THE PERFECT EMBROIDERY MACHINE FOR ENTREPRENEURS WHO WANT TO MAXIMIZE THEIR POTENTIAL

Go above and beyond with our extra-wide SWD-10S embroidery machine. With the largest embroidery area in the industry, this 15-needle commercial embroidery machine is perfect for embroidery on large items like jackets, duffle bags, and tablecloths as well as regular items like polos and caps. This allows you to effortlessly transition from embroidering grand designs on sizable surfaces to intricate detailing on smaller pieces. From bold statements to delicate accents, the SWD-10S empowers you to cater to a diverse range of products for your business with impeccable precision and stunning results.

Equipped with its groundbreaking **Simplexity** technology, made possible by the **latest 10.1-inch control panel**, the SWD-10S is specially designed to make machine embroidery incredibly simple and easy to learn.



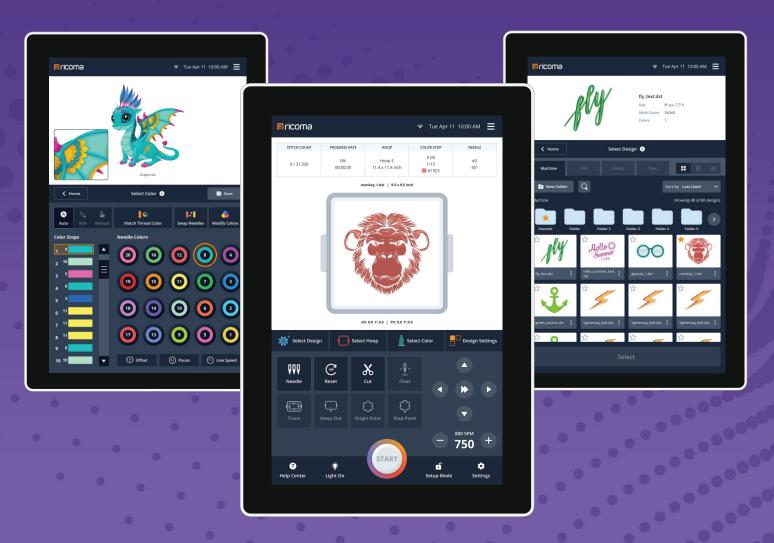
Simplexity TECHNOLOGY

INTRODUCING THE NEWEST 10.1-INCH TOUCHSCREEN PANEL

The 10S model boasts an impressive 10.1-inch touchscreen panel that is intuitive and user-friendly. You'll enjoy the convenience of its **simple user interface** which makes it incredibly easy to navigate the machine's numerous functions and tools.

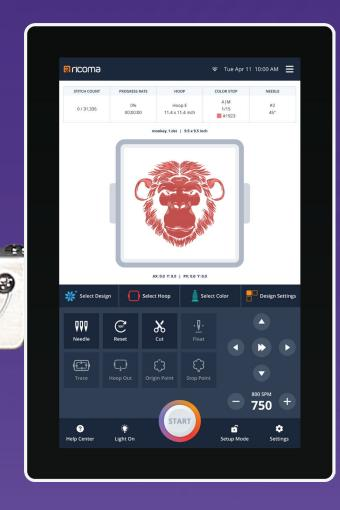
Powered by its innovative **Simplexity** technology, the 10S panel has a built-in **Tool Tips function** and a **help center** to provide an explanation of the selected option on the screen. Knowing what a specific tool does is an excellent way to quickly learn about your machine's capabilities, prevent user errors, and create an efficient workflow.

Additionally, the new **maintenance alert feature** does the thinking for you to remind you when basic maintenance needs to be done on your machine to reduce the learning curve and help your machine run smoothly.

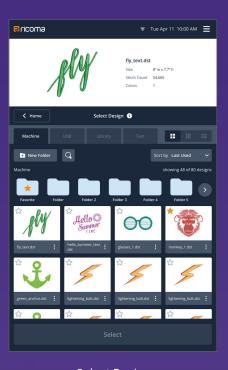


PANEL FEATURES

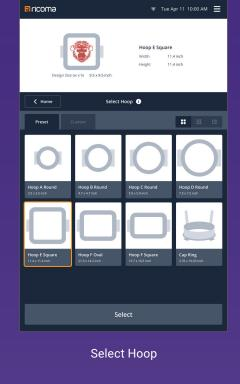
TECHNICAL SPECIFICATIONS



- Large memory capacity:
 100 million stitches or 1000 designs with a maximum of
 1000 automatic color changes
- Machine reads multiple design formats such as DST, DSB, TBF and more
- •Easy to operate
- •Full touch capacitive screen supports multi-touch and sliding screen operation
- •Frame offset and frame outlining are available for easy appliqué embroidery
- Preset hoop parameters, which are designed to avoid hitting hoop frames
- Networkable USB input or direct transmission from PC via LAN port
- Automatic color change
- •Simplify machine maintenance with built-in 172-degree and 196-degree keys
- •Generate new designs by adjusting the parameters and dimensions of pre-existing patterns
- Automatic thread trimmer

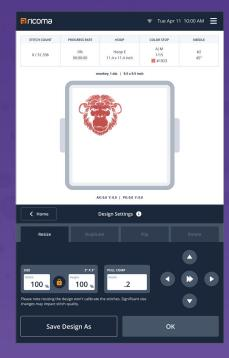


Select Design





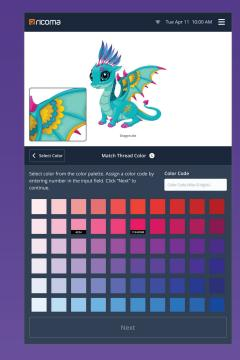
Select Color



Design Settings



Machine Settings



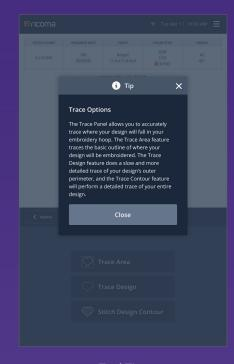
Match Thread Colors

PANEL FEATURES (CONT'D)

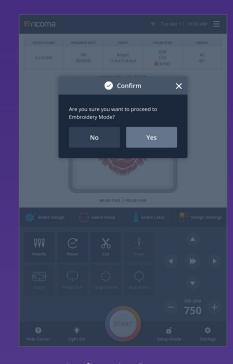
- Embroidery starting point saved to the machine's memory to increase efficiency
- Built-in factory mode, standardizing outgoing quality control process
- Easily access 24 different fonts to create custom words and phrases
- Machine parameters can be exported and imported for easy maintenance
- •Repeatedly embroider the same design multiple times to increase productivity with repetition embroidery, which can also be used with cyclic embroidery
- Built-in screenshot function
- •Cyclic embroidery function automatically returns the machine to the origin point and starts the same embroidery process again
- •Optional laser trace device available
- Computer, encoder and main shaft testing are available to make maintenance and debugging more convenient

- •Built-in file management system
- Automatic speed adjustment from one needle to the next
- Import & outport embroidery parameter
- Export system log function
- Machine maintenance reminder
- Customize distinct alert sounds for different fault alarms to easily identify issues
- •Change the background on the hoop in the panel to ensure the design stands out
- Dynamic display of color sequence steps for easy color sequence setting
- Design management supports sorting and searching functions
- Screen saver function: adjust screen saver time, picture and display brightness
- Support switching between metric and imperial units
- •Choose between light mode and dark mode settings depending on your preference

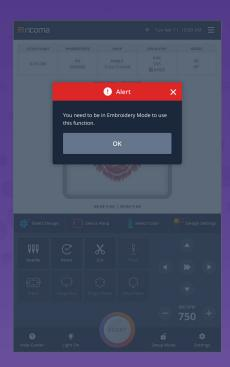
- •Combine different embroidery patterns
- Built-in help function
- •Multiple languages: English, Chinese, Spanish



Tool Tips



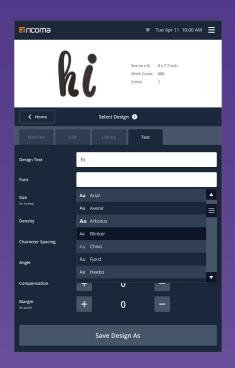
Confirmation Pop-ups



Pop-up Alerts



Machine Maintenance Reminders



Multiple Fonts Available


HOOPS & CAP ATTACHMENTS

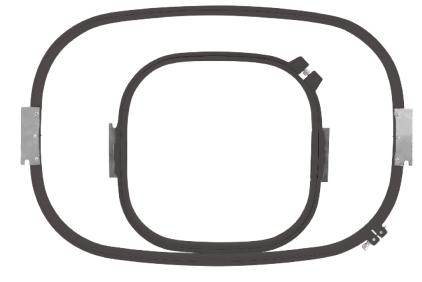
A RANGE OF HOOP SIZES AND SASH FRAMES TO KICKSTART ANY EMBROIDERY SHOP

The SWD-10S comes with everything you need to embroider just about any item so that you can take on a range of projects. Each machine includes a variety of hoop sizes for embroidering small designs like left-chest logos and large designs on bags, towels and more.

Hoop A	x2	90 x 90 mm (3.5 x 3.5 in)
П. ОП. Ноор В	x2	120 x 120 mm (4.7 x 4.7 in)
Hoop C	x2	150 x 150 mm (5.9 x 5.9 in)
Hoop D	x2	190 x 190 mm (7.5 x 7.5 in)
Hoop E	x2	290 x 290 mm (11.4 x 11.4 in)
Hoop F	x1	540 x 360 mm (21.3 x 14.2 in)








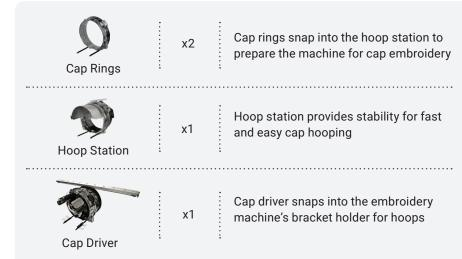
CAP ATTACHMENTS INCLUDED

With the included cap attachments, you can embroider a variety of cap styles. Each SWD-10S machine comes with a hoop station, cap rings and cap driver(s) for all of your cap embroidery needs.










EXTENDED EMBROIDERY AREA

MAXIMIZE YOUR EMBROIDERY AREA TO CREATE LARGE, DETAILED DESIGNS WITH EASE

The extended table is perfect for embroidery on oversized items such as drapery, blankets, banners, mattress borders, wedding dresses, quilt covers and much more. The additional space will help you expand your embroidery shop and attract new customers.

Frame Models	Embroidery Area
EW-4820	1230 x 520 mm (48.4 x 20.5 in) *Optional
W-3220	830 x 520 mm (32.7 x 20.5 in) *Included





Sash frame for single-head extended table



OPTIONAL ADD-ONS

BROADEN YOUR POSSIBILITIES WITH THESE AFFORDABLE AND EASY-TO-USE ADD-ONS!

These attachments make hooping and adding embroidery effects a breeze. Embellish your designs with sequins, boring or cording, or use specialty hoops to gain more control over your embroidery projects.

DEVICES



Sequin Device (SQ-E)

Attach the optional sequin device to your embroidery machine to add a pop of sparkle to your designs.



Cording Device (CD-E)

Easily create an embroidery effect with the cording device, which lays a cord of fabric and attaches the cord with transparent zigzag stitches.



Laser Cutting Device

High-powered laser beam cleanly cuts a specific design on materials such as patches, labels, and many other fabric decorations. All these items can be achieved with high precision and speed.



Twin Sequin Device (2SQ-E)

Double your sequin capabilities with double the color and coil by using the optional twin sequin device.



Double Twin Sequin Device (4SQ-E)

Create up to 4 colors and coils at a time with the double twin sequin device.

*For a list of all compatible devices, contact a product specialist.

ACCESSORIES



8-in-1 Hoopset (8D-2)

Includes 8 frames that make embroidering easier than ever before. It's designed for hard-to-hoop items such as shirt pockets, socks, backs of caps, shirt sleeves, collar tips and more.



Belt Hoop (BH-2)

With an 8-inch x 4-inch embroidery area, the belt hoop provides ample room for embroidery on belts and straps.



Mighty Hoop Magnetic Hoops

This magnetic hoop is popular among professional embroiderers because it makes hooping any type of flat garment easier than ever.




Boring Needle

This specifically designed needle creates intricate embroidery by piercing the fabric, cutting it into various shapes, and leaving holes in the item.



Robot Frame (RF-M)

Firmly clamp and embroider difficult-to-hoop items like shoes, purses, bags and more with the robot frame.



Laser Positioning Device (LD)

This easy-to-install tracing tool lets you quickly determine if the design is within the hoop range.

*For a list of all compatible devices, contact a product specialist.

EMBROIDER A VARIETY OF ITEMS

Embroider polo shirts, jackets, backpacks, caps and more at high speeds of up to 1,000 stitches per minute with the versatile SWD-10S.



STARTUP PACKAGE

EQUIPPED WITH ALL THE ATTACHMENTS TO GET STARTED RIGHT AWAY

Get started with everything you need to succeed without spending thousands on additional accessories. Your SWD-10S comes equipped with a variety of hoops, caps attachments, and other embroidery essentials. This all-inclusive package is ideal for startups or established apparel businesses that want to expand their embroidery capabilities.

PACKAGE



Heavy Duty Steel Stand



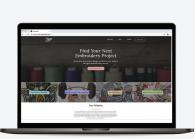
A Variety of Hoops and Cap Attachments



Chroma Digitizing Software



Madeira Starter Kit



Three-Month Subscription
To Hoopmade



Training and Lifetime Support 7 Days a Week and After Hours

^{*}The above-mentioned items are included in the startup package only when purchased directly from our U.S. Headquarters – Ricoma International Corporation.





facebook.com/ricomahq



youtube.com/ricomamiami



pinterest.com/ricomahq



instagram.com/ricomahq



twitter.com/ricomahq

Ricoma Headquarters in USA

Ricoma International Corporation

11555 NW 124 Street, Miami, FL 33178, USA TEL: (305) 418-4421 | FAX: (305) 418-5036

Toll Free: 1-888-292-6282

Website: www.ricoma.com | Email: info@ricoma.com

Ricoma Factory in China

Ricoma (Huizhou) Co., Ltd.

Ricoma Science & Technology Industrial Park, No.1 Hongtong Road, Dayawan West District 516083, Huizhou, Guangdong, China TEL: +86 752 5366 999 | Toll Free: 400-900-2939

Website: www.ricoma.cn | Email: info@ricoma.cn

Website: www.ricoma.com.cn | QQ: 3546416573 | WeChat: 18169980181